

## MONTHLY MEMBERSHIP PROGRESS REPORT

District 14 D

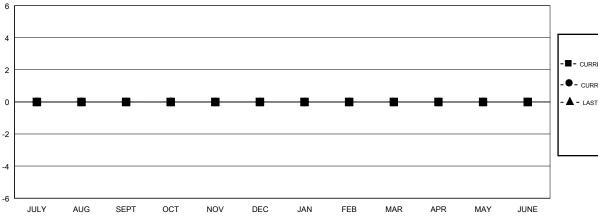
Results as of: 11/30/2017


**GMT CA** 

GMT: CINDY GREGG LOC			OCATION PENNSYLVANIA	
	Club	os		
	RESULTS FOR	R 2017-2018		
QUARTER	NEW CLUB GOAL	NEW CLUBS	DROPPED CLUBS	QUARTER MEMBER
JULY/AUG/SEPT	0	0	0	JULY/AUG/SEPT
OCT/NOV/DEC	0	0	0	OCT/NOV/DEC
JAN/FEB/MAR	0	0	0	JAN/FEB/MAR
APR/MAY/JUNE	0	0	0	APR/MAY/JUNE

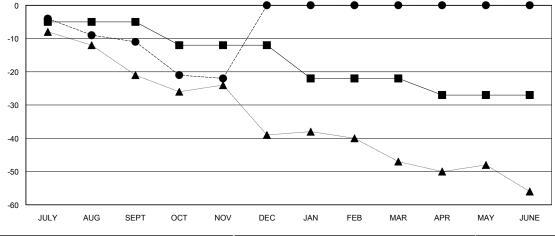
Members				
RESULTS FOR 2017-2018				
QUARTER	MEMBER GROWTH NET GOAL	MEMBER GROWTH ACTUAL	DROPPED MEMBERS ACTUAL (including transfers)	
JULY/AUG/SEPT	-5	15	23	
OCT/NOV/DEC	-7	15	24	
JAN/FEB/MAR	-10	0	0	
APR/MAY/JUNE	-5	0	0	

## GOALS AND ACTUAL NEW CLUBS CUMULATIVE





## GOALS AND ACTUAL MEMBERS CUMULATIVE



-■-	MEMBER GR	OWTH NET	GOAL	
-•-	MEMBER GF	ROWTH ACTU	JAL	
- 🛦 -	LAST YEAR	MEMBERSH	IP ACTUAL	

DROPPED CLUBS: 0	
DROPPED MEMBERS	
DECEASED	7
CLUB CANCELLED	0
OTHER	40
TOTAL	47

11 CLUBS OF 46 ADDED 1 OR MORE	GI
NEW MEMBERS	M
	FE
	W
	il

CLICK HERE FOR CUMULATIVE
MEMBERSHIP DATA

GENDER DISTRIBUTION		
MALE	1,108 (81.89%)	
FEMALE	245 (18.11%)	
Women Percentage Fis	scal Year Goal: 20%	

TOTAL FAMILY UNIT MEMBERS 210

FAMILY MEMBERS PAYING HALF 107

DUES